SERIES 62HN

High Torque, Non-Turn Concentric Shaft

FEATURES

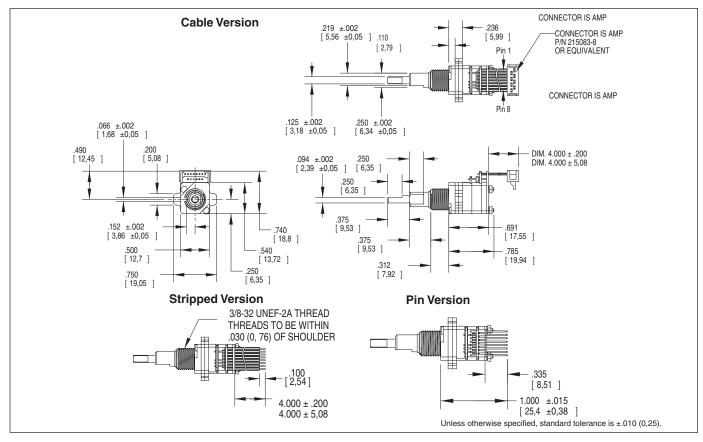
- High Rotational Torque Provides Positive Tactile Feedback
- Non-turn Pushbutton to Ensure Pushbutton Text and Orientation
- Optically Coupled for More than a Million Cycles
- Seperate Pushbutton Function
- Compatible with CMOS, TTL and HCMOS Logic
- Available in 8,12 and 16 Detent Positions
- Choice of Cable Length and Terminations

APPLICATIONS

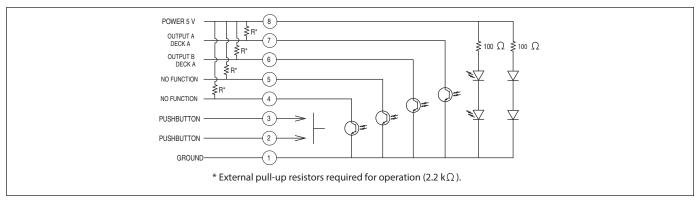
Avionics



DIMENSIONS in inches (and millimeters)

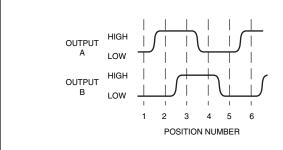


CIRCUITRY





WAVEFORM AND TRUTH TABLE



| Clockwise Rotation | | |
|--------------------|----------|----------|
| Position | Output A | Output B |
| 1 | | |
| 2 | • | |
| 3 | • | • |
| 4 | | • |

Indicates logic high; blank indicates logic low. Code repeats every 4 positions.

SPECIFICATIONS

Pushbutton Switch Ratings Rating: at 5 Vdc, 10 mA, resistive

Contact Resistance: less than 10 ohms (TTL or CMOS compatible)

Pushbutton Life: 3 million actuations minimum

Voltage Breakdown: 250 Vac between

mutually insulated parts

Contact Bounce: less than 4 mS at make

and less than 10 mS at break Actuation Force: 1100 ±300g Shaft Travel: .025+/-.010 inch

Encoder Ratings

Coding: 2-bit quadrature coded output Operating Voltage: 5.0 ±.25 Vdc

Supply Current: 30 mA maximum@5.0 Vdc Logic Output Characteristics:

Logic High: 3.0 Vdc minimum Logic Low: 1.0 Vdc maximum

Mechanical Life: 1,000,000 cycles minimum (One cycle is a rotation through all positions

and a full return)

Minimum Sink Current: 2.0 mA for 5 Vdc Power Consumption: 150mW maximum Output: open collector phototransistor Logic Rise and Fall Times: less than 30 mS maximum

Operating Torque: 5.0 in-oz +/- 1.5 in-oz

initial

Shaft Push Out Force: 45 lbs minimum Mounting Torque: 15 in-lbs maximum Terminal Strength: 15 lbs cable pull-out force

minimum

Operating Speed: 100 RPM maximum

Environmental Ratings

Operating Temperature Range: -40°C to

85°C

Storage Temperature Range: -55°C to

100°C

Vibration Resistance: Harmonic motion with amplitude of 15G, within a varied 10 to 2000

Hz frequency for 12 hours

Mechanical Shock: Test 1: 100G, 6 mS, half sine, 12.3 ft/s; Test 2: 100G, 6 mS, sawtooth,

9.7 ft/s

Relative Humidity: 90-95% at 40°C for 96

hours

Materials and Finishes

Code Housing: Reinforced thermoplastic

Shafts: Stainless steel **Bushing:** Zinc casting

Shaft Retaining Rings: Stainless steel

Detent Spring: High carbon steel **Detent Ball:** Stainless steel **Detent Section:** Hiloy 610

Printed Circuit Boards: NEMA grade FR-4

gold over nickel or palladium Terminals: Brass, tin-plated

Mounting Hardware: One brass, nickel-plated nut and zinc-plated spring steel with clear trivalent chromate finish lockwasher supplied with each switch. (Nut is 0.094 inches thick by

0.433 inches across flats) Rotor: Thermoplastic

Pushbutton Dome: Stainless steel Phototransistor: Planar Silicon NPN Infrared Emitter: Gallium aluminum

arsenide

Flex Cable: 28 AWG, stranded/top coated wire, PVC coated on .050 centers (cabled version)

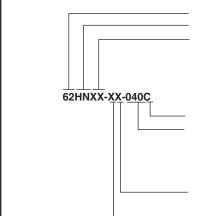
Header Pins: Brass, tin-plated

Spacer: Hiloy 610 Shim: Stainless Steel **Endcap:** Thermoplastic Non-turn Pin: Stainless steel

Backplate/Strain Relief: Stainless steel

Studs: Stainless steel

ORDERING INFORMATION



Style: HN = High Torque, Concentric, Non-Turn

Angle of Throw: $45 = 45^{\circ}$ or 8 positions, $30 = 30^{\circ}$ or 12 positions,

 $22 = 22.5^{\circ}$ or 16 positions

Termination: S = stripped cable, C = connector, P = pins

Cable Termination: 040= 4.0in. Cable is terminated with Amp Connector

P/N 215083-8. See Amp Mateability Guide for mating connector details. *Eliminate cable length if ordering

pins. (Ex: 62HN22-H9-P)

Pushbutton Option: 0 = w/o pushbutton, 9 = 1100g

> pushbutton H = High Torque

Custom materials, styles, colors, and markings are available. Control knobs available.

Available from your local Grayhill Component Distributor.

For prices and discounts, contact a local Sales Office, an authorized local Distributor, or Grayhill.

Rotational Torque: